RESEARCH ARTICLE

OPEN ACCESS

Purple Nonsulfur Bacteria *Rhodopseudomonas* palustris Improve Soil Phosphorus Availability and Yield of Lemon Balm (*Melissa officinalis* L.) in Alluvial Soils via Plant and Ratoon Seasons



Ly Ngoc Thanh Xuan¹, Le Thi My Thu², Tran Chi Nhan¹, Nguyen Thanh Ngan², Le Hien Minh Tam¹, Le Van Dang³, Nguyen Duc Trong², Le Thanh Quang², Nguyen Thi Thuy Diem^{1,*} and Nguyen Quoc Khuong^{2,*}

¹Experimental and Practical Area, An Giang University, Vietnam National University, Ho Chi Minh City, An Giang 90000. Vietnam

²Faculty of Crop Science, College of Agriculture, Can Tho University, Can Tho 94000, Vietnam

Abstract:

Background: Poorly nutritious soils limit the growth of crops. Moreover, lemon balm (*Melissa officinalis* L.) has never been applied with purple nonsulfur bacteria (PNSB). Therefore, this study was performed to (i) evaluate the phosphorus (P) providing capacity of PNSB and (ii) determine the effectiveness of the PNSB in ameliorating P uptake, growth, and yield of lemon balm in alluvial soils.

Materials and methods: The experiment was designed in completely randomized blocks with nine treatments and three replications. The treatments from (1)-(4) were fertilizations of 100% P, 75% P, 50% P, and 25% according to the recommended fertilizer rate for lemon balm (RFRLB). The treatments (5-7) corresponded to the treatments (2-4), but they were combined with PNSB; the treatment (8) was applied with only PNSB, and the treatment (9) was applied without either chemical fertilization or PNSB.

Results: The results showed that P fertilization combined with PNSB increased $P_{available}$ by 14.1-24.2% as compared with the treatments with only chemical fertilization. Supplying both 75% P and PNSB improved lemon balm growth, such as the number of leaves per plant by 8.63%, the number of secondary branches by 7.69%, and essential oil content by 43.8% in season 1, and increased P uptake by 15.0-29.6% in both seasons.

Conclusion: A reduction of 25% P combined with PNSB maintained the yield of lemon balm like the 100% P fertilization in the two consecutive seasons because the PNSB solubilized unavailable P nutrient in the soil, leading to another P source rather than the chemical fertilizer.

Keywords: Alluvial soil, Melissa officinalis L., Purple nonsulfur bacteria, Phosphorus solubilization, Crops, Chemical fertilization.

 $\ ^{\odot}$ 2024 The Author(s). Published by Bentham Open.

This is an open access article distributed under the terms of the Creative Commons Attribution 4.0 International Public License (CC-BY 4.0), a copy of which is available at: https://creativecommons.org/licenses/by/4.0/legalcode. This license permits unrestricted use, distribution, and reproduction in any medium, provided the original author and source are credited.

*Address correspondence to this author at the Faculty of Crop Science, College of Agriculture, Can Tho University, Can Tho 94000, Vietnam; E-mail: nqkhuong@ctu.edu.vn

Cite as: Xuan L, Thu L, Nhan T, Ngan N, Tam L, Van Dang L, Trong N, Quang L, Diem N, Khuong N. Purple Nonsulfur Bacteria Rhodopseudomonas palustris Improve Soil Phosphorus Availability and Yield of Lemon Balm (Melissa officinalis L.) in Alluvial Soils via Plant and Ratoon Seasons. Open Agric J, 2024; 18: e18743315316126. http://dx.doi.org/10.2174/0118743315316126240517051645



Received: March 12, 2024 Revised: April 14, 2024 Accepted: April 24, 2024 Published: June 06, 2024



Send Orders for Reprints to reprints@benthamscience.net

³Faculty of Soil Science, College of Agriculture, Can Tho University, Can Tho 94000, Vietnam

1. INTRODUCTION

Lemon balm (Melissa officinalis L.) is known as a medicinal plant due to its possession of beneficial components for health, such as flavonoids, terpene, and phenolics [1,2]. The plant is suitable for growing in soils with pH 5.0-7.0 [3]. However, in the South of Vietnam, the pH is fairly low, roughly 5.0 [4], which could make the vield and medicinal values of the plants poor because the pH can limit the soil nutrient availability [5]. For example, at pH 5.5, the availability of P, Mo, Ca, and Mg is poor, while that of Fe, Al, and B is greater. On the other hand, at neutral pH, the availability of N, S, and P is great [5]. In addition, using too much chemical fertilizer reduces the use efficiency and causes nutrient imbalance, subse quently leading to soil contamination, degradation, envi ronmental pollution, and disturbances in ecological biodiversity [6-9]. In soil, the total P content is roughly 100-3,000 mg kg⁻¹, but plants can absorb only a small portion of available P from the soil solution under the forms of HPO₄² and H₂PO₄ [10]. Soil minerals immobilize soluble P provided by fertilizer under both high and low pH conditions [11-13].

Moreover, the state of P deficiency can alter root structure, suppress photosynthesis and carbohydrate metabolism, activate or repress some enzymes, and increase organic acid production [14-16]. To make use of the immobilized P in farming soils, some biological approaches have been presented based on mechanisms that produce dissolving substances, such as organic acids [17]. Soil microbes, especially bacteria, can solubilize P in soils [18, 19]. In particular, some bacteria belonging to the *Bacillus, Pseudomonas, Rhizobium,* and *Enterobacter* genera can solubilize P the most efficiently [20]. On the other hand, to ameliorate the content of available P under poorly nutritious conditions, PNSB is a potential group of bacteria that can provide P for upland crops, such as sesame and pineapple [21-23].

Furthermore, Rhodopseudomonas palustris can produce plant growth-promoting substances, such as IAA, siderophores, ALA, and EPS, which can facilitate plant growth under conditions that lack nutrients [24, 25]. The R. palustris strains have been used in mixtures to make use of the different strengths of each strain. The TLS06 and VNW64 can strongly solubilize Al-P and Fe-P and produce siderophores, while VNS89 can strongly produce ALA, and VNW02 can remove Fe²⁺ toxicity [24, 26]. For instance, a mixture of R. palustris VNW02, TLS06, VNW64, and VNS89 was applied along with rice straw from mushroom farming to improve sesame yield in alluvial soil [27]. Moreover, this mixture was also used on canary melon in alluvial soil and showed positive results [28]. However, the mixture has never been used on herbs, particularly lemon balm. Therefore, this study was proposed to evaluate the efficiency of phosphorussolubilizing PNSB in improving soil phosphorous availability and lemon balm in alluvial soils. It was hypothesized that the application of phosphorussolubilizing PNSB into lemon balm seeds and alluvial soil should improve soil P availability and, thereby, the P

uptake, growth, and yield of lemon balm. This should be one of the first studies applying PNSB strains to enhance the yield of an herb in alluvial soil.

2. MATERIALS AND METHODS

2.1. Materials

The experiment was performed through 2 continual seasons, including plant and first ration from February 2022 to May 2022, in the wet season for the first crop and wet season for the first ration crop, in the greenhouse of the Agricultural Research and Practice Camp, College of Agriculture, Can Tho University, Can Tho City, Vietnam (10.029783,105.767414).

The chemical features of alluvial soil are described in Table ${\bf 1}$.

Table 1. Features of alluvial soil used in the experiment.

Depth (cm)	$pH_{\rm H2O}$	pH_{KC1}	P _{total}	P	(mg	(ma	(ma	K _{exchangeable} (meq	Soil	textur	re (%)
(cm)			(70)	(mg kg ⁻¹)	kg ⁻¹)	kg ^{·1})	kg ⁻¹)	100 g ⁻¹)	Clay	Silt	Sand
0-20	5.97	4.63	0.163	36.9	160.4	488.3	298.4	0.233	57.6	40.9	1.50

Note: Commercial lemon balm seeds (601 Lemon balm) were provided by the Rang Dong Company, Vietnam.

The fertilizers used were Phu My urea (46% N), superphosphate Long Thanh (16% P_2O_5 and 15% CaO), and potassium chloride (60% K_2O).

2.1.1. Bacteria

The liquid biofertilizer of P-PNSB, Rhodopseudomonas palustris VNW64, VNS89, TLS06, and VNS02 used was developed by Khuong et al. [25]. The mixture was used based on its ability to produce synergic effects. The optimal condition for multiplying their density was as per the findings of Khuong et al. [24]. The biofertilizer was contained in 250.0 mL Duran bottles of 200.0 mL of liquid BIM containing 1.0 g L $^{-1}$ (NH₄)₂SO₄, 0.5 g L $^{-1}$ K₂HPO₄, 0.2 g L $^{-1}$ MgSO₄, 2.0 g L $^{-1}$ NaCl, 5.0 g L $^{-1}$ NaHCO₃, 1.5 g L $^{-1}$ yeast extract, 1.5 g L $^{-1}$ glycerol, and 0.03 g L $^{-1}$ L-cysteine in SDW and adjusted for 1 x 10 8 CFU mL $^{-1}$ density.

2.2. Methods

2.2.1. Experiment Design

Soils were dried, filtered from plant residues, and mixed well before use. A total of 8 kg of dry soil was put into each plastic pot, in which three seeds were sown. The experiment had 9 treatments. Therein, the first four treatments (1-4) were correspondingly 100% P, 75% P, 50% P, and 25% P, respectively, and the treatments (5-7) included the treatments 2-4 but they were added with P-PNSB, the treatment (8) was applied with only P-PNSB, and the treatment (9) was applied with neither chemical fertilizer nor P-PNSB. Each treatment was conducted in three pots corresponding to three replications. Each pot has 3 plants.

2.2.2. The Recommended Fertilizer Rate for Lemon Balm

The fertilizer formula in the current study was

 $300N\text{-}125P_2O_5\text{-}300K_2O$ (kg ha¹) [29], which was 0.872 N-1.104 $P_2O_5\text{-}0.667$ K_2O (g pot¹). The fertilization was divided into four portions. Therein, the first portion was 100% P used 1 day before plantation; the second one was 30% N, and 50% at 10 DOFs; the third one was 40% N at 40 DOFs, and the last one was 30% N and 50% K at 70 DOFs.

2.2.3. Seed Preparation

The surface of the seeds was sterilized with 70% ethanol for 1 min and sodium hypochlorite 1% for 10 min and rinsed three times by SDW for 5 min each time. Seeds were incubated on moisturized filter paper in Petri dishes until there were buds and roots. Then, seeds were divided into two equal portions in two 250.0 mL beakers, each of which contained SDW, and the other contained 100 mL of the P-PNSB mixture (*Rhodopseudomonas palustris* VNW64, VNS89, TLS06, and VNS02), and soaked for 1 h before plantation. Each pot was sown with 3 seeds corresponding to each designated treatment. A total of three plants were maintained until harvest. For each treatment with the P-PNSB, 5.0 mL of bacteria mixture was supplied at 30 and 60 DOFs.

2.2.4. Agronomic Traits

The different growth traits were determined according to Khalid and Cai [30] on plant height (cm), leaf length (cm), the quantity of primary branches (branches), the quantity of secondary branches (branches), and the SPAD indices. For the plant yield (or fresh biomass, g pot¹), the weight of the peak and stem cut from 7 cm above the ground was measured. For dry biomass (g pot¹), plant samples were dried at 70 °C for 72 h, and weighed. The measurement was conducted on 3 three plants of each replication per treatment at harvest.

2.2.5. Analysis of Plant and Soil

The soil analysis was conducted according to Sparks et al. [31] on pH_{H2O} , $pH_{KCI'}$, EC, $N_{Total'}$, NH_4^+ , $P_{Total'}$, $P_{Available'}$, Al-P, Fe-P, Ca-P, and exchangeable K^+ . The N, P, and K contents and uptake in stem and leaves were determined according to Houba et al. [32].

2.2.6. Essential Oil Determination

Essential oil determination followed the steam

distillation method [33]. Samples were cut into small species and placed into the distillation flask containing 400.0 mL SDW, which was positioned on the electric stove to extract essential oil. After distillation, the essential oil was purified from water and determined for weight.

2.2.7. Statistical Analysis

The SPSS 13.0 was used to compare differences between means of treatments by the Duncan test at a p-value of 0.05. The correlation analysis was conducted using Excel 2019 software.

3. RESULTS

3.1. Effects of P-PNSB *Rhodopseudomonas Palustris* on Alluvial Soil for Farming Lemon Balm

The results in Fig. (1) illustrate that the treatments with both P fertilizer and P-PNSB had a greater soluble P concentration (100.5-133.7 mg kg⁻¹) than the treatments with only P fertilizer (89.0-92.1 mg kg⁻¹). Furthermore, when no P fertilizer was used, the treatments with P-PNSB resulted in a greater soil soluble P concentration than the treatments without bacteria, with 86.9 compared with 84.0 mg kg⁻¹, respectively. Additionally, fertilizations at three different P fertilizer rates combined with P-PNSB improved soil pH and K⁺ content with 6.23-6.63 compared with 5.60-5.91 mg kg⁻¹ and 0.198-0.235 compared with 0.174-0.188 mg kg⁻¹. However, only at 75% P, according to the RFRLB, P-PNSB supplementation improved the soluble P content. The Al-P, Fe-P, and Ca-P contents in soil were approximately 110.3-130.1 mg kg⁻¹, 328.9-430.8 mg kg⁻¹, and 159.9-182,2.mg kg⁻¹ in the treatments with P-PNSB, while when only P fertilizer was applied, the results were 123.0-152.4 mg kg⁻¹, 403.9-433.7 mg kg⁻¹, and 181.7-248.7 mg kg⁻¹, respectively. However, only the Al-P and Ca-P contents were reduced in the treatments with P-PNSB in the soils that were not supplied with P fertilizer. Moreover, the P-PNSB supplementation reduced the EC. However, both P fertilizer and P-PNSB did not significantly affect the values of pH_{KCI} , N_{total} , and P_{total} , whose means were 4.56, 0.452, and 0.100%, respectively (Table 2). The treatments with P-PNSB among different P fertilizer rates resulted in bacterial density of 6.15-6.32 g⁻¹ DSW, which was greater than those of the treatments with only chemical fertilizer (1.87-2.01 g⁻¹ DSW) (Fig. 2).

Table 2. Effects of phosphorus-solubilizing purple nonsulfur bacteria *Rhodopseudomonas palustris* on alluvial soil for farming lemon balm in the second season.

Treatment	pHH ₂ O	pHKCl	EC	N _{total}	$\mathbf{P}_{\mathrm{total}}$	$NH_4^{}$	Al-P	Fe-P	Ca-P	K ⁺
Heatment	-	-	mS cm ⁻¹	%		mg kg⁻¹				
100% P	6.02°	4.55	0.345 ^a	0.467	0.102	2.10 ^b	154.7ª	472.5ª	252.2ª	0.192 ^{bcd}
75% P	5.91°	4.50	0.317 ^b	0.369	0.105	1.82°	152.4ª	433.7b	248.7ª	0.188 ^{cd}
50% P	5.91°	4.47	0.310 ^b	0.481	0.096	1.77°	138.1 ^b	426.9b	201.1 ^b	0.182 ^{cd}
25% P	5.60 ^d	4.54	0.308 ^b	0.457	0.101	1.75°	123.0 ^d	403.9°	181.7 ^{bc}	0.174^{de}
75% P + P-PNSB	6.63ª	6.60	0.297 ^b	0.467	0.092	2.82ª	130.1°	430.8b	182.2 ^{bc}	0.235ª
50% P + P-PNSB	6.26 ^b	4.56	0.265°	0.462	0.098	1.90 ^{bc}	112.3°	387.8 ^d	164.9°	0.214 ^{ab}

(Table 2) contd											
Treatment	pHH ₂ O	pHKCl	EC	N_{total}	P _{total}	NH_4^+	Al-P	Fe-P	Ca-P	K ⁺	
Treatment	-	-	mS cm ⁻¹	%		mg kg ^{.1}					
25% P + P-PNSB	6.23 ^b	4.52	0.255 ^{cd}	0.471	0.101	1.77°	110.3 ^e	328.9 ^d	159.9°	0.198 ^{bc}	
0% P + P-PNSB	5.37°	4.58	$0.254^{\rm cd}$	0.434	0.102	1.72°	102.5 ^f	309.0 ^f	117.3 ^f	0.154 ^e	
0% P	5.28 ^e	4.64	0.235 ^d	0.462	0.104	1.70°	111.0 ^e	322.5 ^{ef}	130.2e	$0.125^{\rm f}$	
Level of significance	*	ns	*	ns	ns	*	*	*	*	*	
CV (%)	1.71	1.25	4.57	21.6	6.32	7.04	1.69	2.20	3.20	6.75	

Note: In the same column, data followed by the same letters are not different significantly according to Duncan test at p-value 0.05. *: different at p-value 0.05; ns: not significance; P-PNSB: the mixture of the four phosphorus-solubilizing purple nonsulfur bacteria Rhodopseudomonas palustris TLS06, VNW02, VNW64 and VNS89; EC: Electricity conductivity.

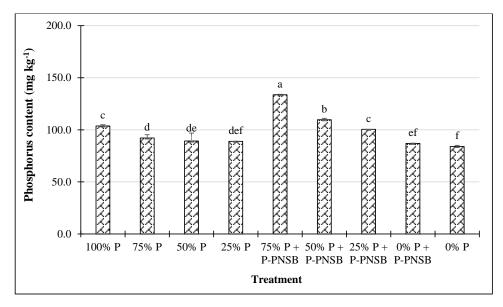


Fig. (1). Effects of phosphorus-solubilizing purple nonsulfur bacteria *Rhodopseudomonas palustris* on the soil soluble P concentrations in the second season.

Note: Lower-case letters show significant differences between treatments at p-value 0.05; P-PNSB: the mixture of the four phosphorus-solubilizing purple nonsulfur bacteria Rhodopseudomonas palustris TLS06, VNW02, VNW64, and VNS89.

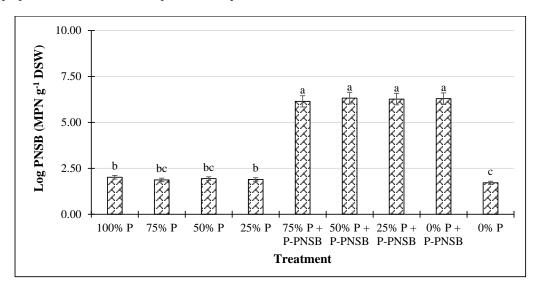


Fig. (2). Effects of phosphorus-solubilizing purple nonsulfur bacteria *Rhodopseudomonas palustris* on bacterial density in alluvial soil. **Note**: Lower-case letters show significant differences between treatments at p-value 0.05; P-PNSB: the mixture of the four phosphorus-solubilizing purple nonsulfur bacteria Rhodopseudomonas palustris TLS06, VNW02, VNW64, and VNS89.

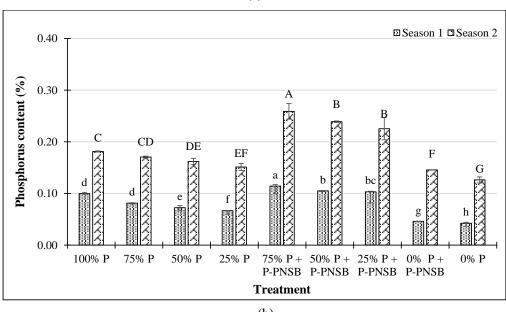
3.2. Effects of P-PNSB *Rhodopseudomonas palustris* on P Uptake of Lemon Balm in Alluvial Soil

Fig. (3a) indicates that the combination of both P fertilization and P-PNSB increased P content via two farming seasons. When no P fertilizer was used, the treatments with P-PNSB had greater P contents (0.046% in season 1, and 0.146% in season 2) than the treatments without bacteria (0.042 and 0.126%, respectively). Simultaneously, at three P fertilizer rates, the treatments with P-PNSB (0.252 and 0.546%) resulted in greater results than the treatments without P-PNSB (0.136) and (0.313%).

P uptake values in the treatments with P-PNSB in both

seasons were 49.2-53.2, and 102.7-152.2 mg kg⁻¹, which were greater than the treatments without P-PNSB (23.4-34.4 and 60.7-92.7 mg kg⁻¹, respectively), when P fertilizer was used at different rates. However, P uptake in the treatments with or without P-PNSB was equivalent at 0%, according to RFRLB (Fig. **3b**). Dry biomass in the treatments with both P fertilization and P-PNSB supplementation was greater than that of the treatments with only P fertilization, with 46.6-47.7% compared with 35.1-42.3% in season 1, and 53.7-40.6% compared with 35.2-49.4% in season 2, respectively. However, only at 50% P, according to RFRLB, supplying with or without P-PNSB did not significantly change P uptake in season 2 (Fig. **3c**).

(a)



(b)

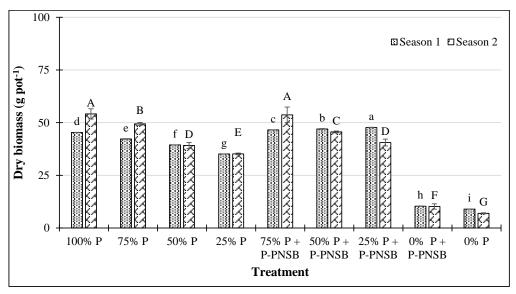


Fig. 3 contd.....

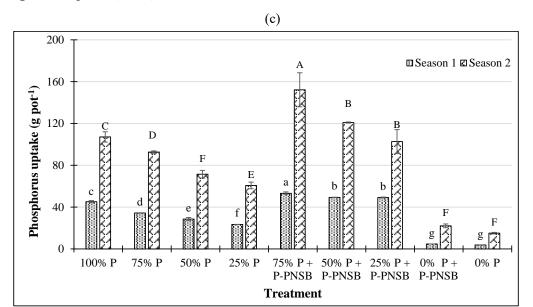


Fig. (3). Effects of phosphorus-solubilizing purple nonsulfur bacteria *Rhodopseudomonas palustris* on (a) phosphorus content, (b) dry biomass, and (c) phosphorus uptake of lemon balm in two seasons.

Note: Lower-case and upper-case letters show significant differences between treatments at p-value 0.05 in seasons 1 and 2, respectively; P-PNSB: the mixture of the four phosphorus-solubilizing purple nonsulfur bacteria Rhodopseudomonas palustris TLS06, VNW02, VNW64, and VNS89.

The density of PNSB found in the soil increased, leading to the greater available P content in the soil. This proportional correlation with a coefficient of 0.5335 is shown in (Fig. 4).

The N and K contents and uptakes are also recorded in Table 3. In particular, two factors significantly affected the content and uptake of N and K. However, during two

consecutive seasons, only the treatment with 100% P showed consistent dominant results, as compared with other treatments with lower P percentages, whose differences were inconstantly significant. On the other hand, when applying both the P-PNSB and P fertilizer, the N content and uptake only in season 2 showed significant differences proportionally according to the P fertilizer

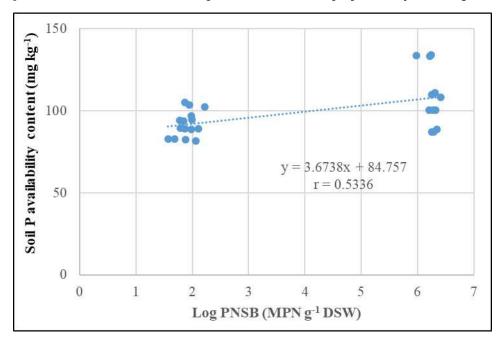


Fig. (4). The correlations between the available P and the density of PNSB in the soil in two seasons.

Table 3. Effects of phosphorus-solubilizing purple nonsulfur bacteria *Rhodopseudomonas palustris* on N and K uptake of lemon balm in two seasons.

	Content (%))			Uptake (mg	Uptake (mg kg ⁻¹ dry plant weight)					
Treatment	N		K		N		K				
	Season 1	Season 2	Season 1	Season 2	Season 1	Season 2	Season 1	Season 2			
100% P	0.218 ^{bc}	0.441°	1.40°	2.63 ^d	99.0 ^b	260.4 ^b	633.4 ^d	1555.5°			
75% P	0.196 ^{cd}	0.378 ^{de}	1.28 ^d	1.96°	82.8°	205.4°	541.6e	1063.5°			
50% P	0.175 ^{de}	0.364^{de}	1.25 ^d	1.83°	69.0 ^{cd}	160.5°	494.4 ^f	808.6 ^f			
25% P	0.167 ^{def}	0.343 ^{ef}	1.21 ^{de}	1.78°	48.8 ^d	137.8 ^f	426.0 ^g	713.9 ^f			
75% P + P-PNSB	0.252ª	0.546 ^a	1.87ª	4.24 ^a	117.4ª	320.2ª	868.8ª	2493.5ª			
50% P + P-PNSB	0.231 ^{ab}	0.497 ^b	1.73 ^b	3.93 ^b	108.6ab	251.5 ^b	812.1 ^b	1987.2 ^b			
25% P + P-PNSB	0.224 ^{abc}	0.399^{d}	1.46°	2.89°	106.8ab	182.3 ^d	693.4°	1320.9 ^d			
0% P + P-PNSB	0.147 ^{ef}	0.341 ^{ef}	1.14 ^e	1.35 ^f	15.5°	51.8 ^g	117.3 ^h	205.4 ^g			
0% P	0.136°	0.313 ^f	0.980 ^f	0.977 ^g	12.2e	37.4 ^g	87.9 ^h	117.2 ^g			
Level of significance	*	*	*	*	*	*	*	*			
CV (%)	9.08	5.62	3.95	6.16	10.8	6.23	4.68	9.21			

Note: In the same column, data followed by the same letters are not significantly different according to the Duncan test at a p-value of 0.05. *: different at p-value 0.05; ns: not significance; P-PNSB: the mixture of the four phosphorus-solubilizing purple nonsulfur bacteria Rhodopseudomonas palustris TLS06, VNW02, VNW64, and VNS89.

level, while in season 1, the differences were insignificant. However, for the K content and uptake, season 1 and season 2 followed the same trend, which showed the greatest result in the treatment with P-PNSB and 75% P and significant decreases in the results following the decline in P fertilizer level. Significantly, in the result of K content, the treatment with only P-PNSB outweighed the treatment without P-PNSB and chemical P fertilizer.

3.3. Effects of P-PNSB *Rhodopseudomonas Palustris* on Growth and Yield of Lemon Balm in Alluvial Soil

In soil not fertilized with P, the treatment with P-PNSB resulted in greater growth parameters, such as plant height, leaf length, quantity of primary branches, leaf width, and quantity of secondary branches, than the treatment without P-PNSB (Table 4). However, the

number of leaves per plant did not statistically change via two continual seasons. In the case of P fertilization, combining the three fertilizer rates and P-PNSB resulted in greater leaf length (3.52-4.01 cm) than the treatment with P-PNSB (2.88-3.67 cm). Simultaneously, the number of secondary branches shared the same trend, with 24.0-29.2 cm compared with 7.50-23.7 cm, respectively, except for the 25% P according to RFRLB, where the treatments with and without P-PNSB showed statistically the same results. For the leaf quantity per plant, only at 75 and 25% P according to RFRLB, the treatments with P-PNSB outperformed the treatments without ones in both seasons. Furthermore, the treatments without P fertilization but with P-PNSB had greater SPAD indices (20.5 and 27.8) than the treatments without P-PNSB (18.1 and 27.3) in the two seasons, respectively (Fig. S1).

Table 4. Effects of Phosphorus-Solubilizing Purple Nonsulfur Bacteria *Rhodopseudomonas Palustris* on Growth of Lemon Balm.

	Plant height		Leaf length		Leaf width		Leaf nui plant	mber per	Primary branches quantity		Secondary branches quantity	
Treatment	(cm)						(leaves)		(branches)			
	Season 1	Season 2	Season 1	Season 2	Season 1	Season 2	Season 1	Season 2	Season 1	Season 2	Season 1	Season 2
100% P	57.3ª	68.3ª	5.75 ^{ab}	3.67 ^b	4.33ª	3.13 ^a	540.0 ^{ab}	1870.0ª	21.0 ^a	28.5ª	6.00^{ab}	23.7 ^b
75% P	56.6ª	67.0 ^{ab}	5.65ab	3.60^{bc}	4.18 ^a	2.90ª	513.0 ^{ab}	1638.0 ^b	20.8 ^a	26.2 ^b	5.00 ^{bc}	23.3 ^b
50% P	52.5 ^{bc}	64.5 ^{ab}	5.55 ^{ab}	3.21 ^e	4.34ª	2.88ª	453.0 ^b	1562.8 ^b	16.3°	26.8 ^b	3.67°	18.8°
25% P	50.1°	63.6 ^b	5.48 ^{ab}	3.26 ^{de}	4.43ª	2.81 ^a	539.7 ^{ab}	1409.3°	16.4°	20.0°	3.75°	17.4°
75% P + P- PNSB	57.4ª	68.3ª	5.68 ^{ab}	4.01ª	4.53ª	2.93ª	591.0ª	1812.3ª	20.5ª	28.5ª	6.50ª	29.2ª
50% P + P- PNSB	53.5 ^b	65.5 ^{ab}	5.85ª	3.52 ^{bcd}	4.41ª	2.93ª	550.5 ^{ab}	1620.3 ^b	20.5ª	26.9 ^{ab}	6.08 ^{ab}	28.6ª
25% P + P- PNSB	52.8 ^{bc}	59.3°	5.35 ^b	3.68 ^b	4.15°	3.03ª	572.3ª	1589.3 ^b	17.8 ^b	25.8b	4.50°	24.0 ^b
0% P + P-PNSB	41.6^{d}	31.8 ^d	3.93°	3.35 ^{cde}	3.18 ^b	2.93ª	168.0°	110.0 ^d	6.00^{d}	5.83 ^d	2.00^{d}	13.7 ^d

(Table 4) contd													
	Plant hei	ght	Leaf leng	th	Leaf width		Leaf number per plant		Primary branches quantity		Secondary branches quantity		
Treatment	(cm)						(leaves)		(branches)				
	Season 1	Season 2	Season 1	Season 2	Season 1	Season 2	Season 1	Season 2	Season 1	Season 2	Season 1	Season 2	
0% P	37.1°	27.8°	3.30 ^d	2.88 ^f	3.16 ^b	$2.40^{\rm b}$	142.5°	98.0 ^d	$4.66^{\rm e}$	3.27 ^e	1.00 ^d	7.50°	
Level of significance	*	*	*	*	*	*	*	*	*	*	*	*	
CV (%)	3.24	3.86	4.06	4.13	5.56	4.91	12.8	4.19	4.01	4.63	18.6	4.06	

Note: In the same column, data followed by the same letters are not significantly different according to the Duncan test at a p-value of 0.05. *: different at p-value 0.05; ns: not significance; P-PNSB: the mixture of the four phosphorus-solubilizing purple nonsulfur bacteria Rhodopseudomonas palustris TLS06, VNW02, VNW64, and VNS89.

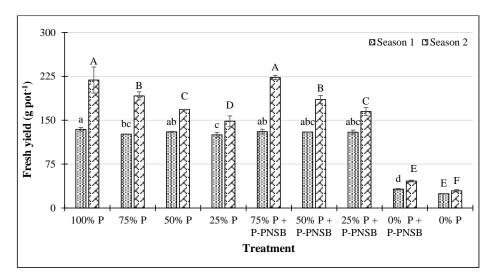


Fig. (5). Effects of phosphorus-solubilizing purple nonsulfur bacteria *Rhodopseudomonas palustris* on the whole above-ground plant yield of lemon balm in two seasons.

Note: Lower-case and upper-case letters show significant differences between treatments at p-value 0.05 in seasons 1 and 2, respectively; P-PNSB: the mixture of the four phosphorus-solubilizing purple nonsulfur bacteria Rhodopseudomonas palustris TLS06, VNW02, VNW64, and VNS89.

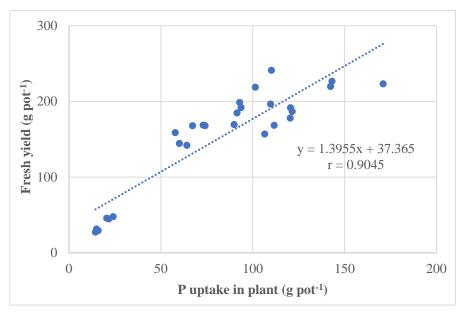


Fig. (6). The correlations between the P uptake and the yield of lemon balm in two seasons.

In Fig. (5), 75% P fertilization combined with P-PNSB improved the yield of lemon balm. Moreover, the essential oil content after extraction in the treatment with both 75% P and P-PNSB was $0.272 \text{ g } 100 \text{ g}^{-1}$, and greater than $0.153 \text{ g } 100 \text{ g}^{-1}$ of the treatment with only 75% P according to RFRLB (Tables **S1** and **S2**).

There was a proportional correlation between the P uptake in plants and the whole plant yield of lemon palm in two consecutive seasons, with a correlation coefficient of 0.9045. In other words, the greater the P uptake was, the greater the fresh yield was obtained (Fig. 6).

4. DISCUSSION

As reported in Table 2, the treatment with both 75% P and P-PNSB improved pH_{H20} (6.63) as compared with the one with only 75% P, according to RFRLB (5.91). This showed that the P-PNSB Rhodopseudomonas palustris VNW64, VNS89, TLS06, and VNS02 strains produced EPS and ALA to enhance soil pH [26, 34, 35]. EPS contains many functional groups, such as carboxyl, sulfhydryl, hydroxyl, and phosphoryl, that bear negative charges when binding with H⁺ [36]. This explains why supplying PNSB can increase P availability in soil, i.e., PNSB solubilizes the insoluble forms to produce the soluble P compound for plants and also increases soil pH while increasing soil pH ameliorates the P availability [34, 37]. Furthermore, PNSB can solubilize P by producing compounds that can dissolve insoluble P forms, such as organic acids and siderophores, by producing extracellular enzymes or by releasing P during organic degradation [38]. P contents increased by 41.2-41.7% in treatments with P fertilization and by 8.70-13.7% in treatments with P-PNSB when no P fertilization was used (Fig. 1). Previous studies indicate that supplying P- PNSB, such as Luteovulum spp., increases soluble P content in saline soils for rice and acid sulfate soils for pineapple [21, 23]. The increasing availability of P was accompanied by the decreasing content of insoluble P compounds (Table 2). In other words, P-PNSB solubilized insoluble P to provide soluble P for plants. Additionally, some biological approaches have been presented based on mechanisms to create mineral solubilizers, such as organic acids, H⁺, and OH, to make use of the immobilized P content in soils [17]. PNSB has been used to solubilize insoluble P in soil without releasing heavy metals [39]. In acid sulfate soils, PNSB biofertilizers can not only solubilize P and reduce the used amount of chemical P fertilizer by 25-50% while maintaining the optimal yield but also remediate soils by reducing Al³⁺ and Fe²⁺ toxicity [25, 39]. Furthermore, supplying P-PNSB can also increase concentrations of NH_4^+ (2.82 mg kg⁻¹) and exchangeable K⁺ (0.235 mg kg⁻¹) as compared with the treatment without P-PNSB. Moreover, a biofertilizer can increase nutrient contents in soils [40]. Moreover, PNSB reduces P fertilizer by 25-50% of the recommended rate but still ensures the rice grain yield [24]. As shown in Fig. (3b), P uptake in the treatments with both 25-75% P and P-PNSB increased as compared with the treatment with only chemical fertilization. However, when chemical fertilization was not used, the treatments with and without P-PNSB varied insignificantly in two seasons. Nevertheless, there were proportional correlations between the PNSB density and the soil P available content (Fig. 4). Higher available soil P resulted in higher P uptake (Fig. 5) and between the P uptake and the lemon balm (Fig. 6). In other words, the application of PNSB increased the yield of lemon balm by promoting available P content. This is consistent with the study by Khuong *et al.* [21], where rice yield was improved by P-solubilizing PNSB strains.

In Table 1, supplying P-PNSB R. palustris VNW64, VNS89, TLS06, and VNS02 promoted plant growth via plant height, leaf length, and quantity of primary branches in two seasons in treatments with no chemical P fertilizer. This is in accordance with the studies by Huu et al. [22] and Khuong et al. [25], where using P-PNSB R. palustris and L. sphaeroides increased the height of rice and pineapple plants. Furthermore, supplying PNSB also increased root length by 25%, root dry weight by 57%, number of branches by 26%, number of seeds by 38%, grain yield by 33%, 1,000-seed weight by 1.6%, and harvesting indices by 41% when compared with no bacteria application [41]. Moreover, as reported by Liu et al. [42], PNSB strains can provide plant growth-promoting substances, such as IAA and ALA under disadvantaged and ameliorate plant growth. In season 1, in the treatment with only P-PNSB, fresh biomass increased as compared with the one without P-PNSB. However, in season 2, either fertilizing chemical P or not, supplying P-PNSB increased fresh biomass. This showed that P-PNSB adapted to the alluvial soil and actively solubilized P for plants, which resulted in increasing soluble P in soil and P uptake in plants. This is the reason why the application of P-PNSB can reduce 25% P due to the response of low lemon balm requirement for P. Thus, the yield of lemon balm increased in the treatments with P-PNSB in the two seasons.

CONCLUSION

Combining P fertilization and P-PNSB increased pH_{H2O} by 9.20-10.1% and $P_{available}$ by 11.4-22.4% compared to the treatments with only chemical fertilization. Supplying P-PNSB, R. palustris VNW64, VNS89, TLS06, and VNS02 reduced 25% P according to RFRLB but still improved soil fertility, fresh biomass yield (by 31.4 g pot⁻¹), and P uptake (by 8.00 mg P kg⁻¹ in season 1 and by 45.1 mg P kg⁻¹ in season 2). Furthermore, fertilizing 75% P and supplying P-PNSB altogether had equivalent plant height to the treatment with 100% P, according to RFRLB in both seasons. Further, reducing 25% P and supplying P-PNSB yielded greater essential oil content than the treatment with only 75% P. Moreover, the P-PNSB should be evaluated on lemon balm in different series of soils and an optimal fertilizer formula combined with P-PNSB should be designed for lemon balm.

AUTHORS' CONTRIBUTIONS

It is hereby acknowledged that all authors have accepted responsibility for the manuscript's content and consented to its submission. They have meticulously

reviewed all results and unanimously approved the final version of the manuscript.

LIST OF ABBREVIATIONS

ALA = 5-aminolevulinic Acid

BIM = Basic Isolation Medium

DOFs = Days of Farming
DSW = Dry Soil Weight

EPS = Exopolymeric Substances

IAA = Indole Acetic Acid

P-PNSB = P-solubilizing Purple Nonsulfur Bacteria

PNSB = Purple Nonsulfur Bacteria

RFRLB = Recommended Fertilizer Rate for a Lemon

Balm

SPAD = Soil Plant Analysis Development

SDW = Sterilized Distilled Water

CONSENT FOR PUBLICATION

Not applicable.

AVAILABILITY OF DATA AND MATERIALS

The data that support the findings of this study are available from the corresponding author, [N.Q.K]., on special request.

CONFLICT OF INTEREST

The authors declare no conflict of interest, financial or otherwise.

FUNDING

The study was funded by the Vietnam National University Ho Chi Minh City (VNU-HCM) under grant number [C2022-16-01].

ACKNOWLEDGEMENTS

Declared none.

REFERENCES

- [1] Miraj S, Rafieian K, Kiani S. Melissa officinalis L: A review study with an antioxidant prospective. J Evid Based Complementary Altern Med 2017; 22(3): 385-94. http://dx.doi.org/10.1177/2156587216663433 PMID: 27620926
- [2] Abdel-Naime W, Fahim J, Fouad M, Kamel M. Botanical studies on the stem and root of *Melissa officinalis L*. (lemon balm). J advBiomed Pharmac Sci 2020; 0(0): 0. http://dx.doi.org/10.21608/jabps.2020.29774.1085
- [3] Turhan H. Lemon balm.Handbook of herbs and spices. Sawston, UK: Woodhead Publishing 2006; pp. 390-9. http://dx.doi.org/10.1533/9781845691717.3.390
- [4] Nguyen VS, Chau MK, Vo QM, et al. Impacts of saltwater intrusion on soil nematodes community in alluvial and acid sulfate soils in paddy rice fields in the Vietnamese Mekong Delta. Ecol Indic 2021; 122: 107284. http://dx.doi.org/10.1016/j.ecolind.2020.107284
- [5] Gondal AH, Hussain I, Ijaz AB, et al. Influence of soil pH and microbes on mineral solubility and plant nutrition: A review. Int J Agric Biol Sci 2021; 5(1): 71-81.
- [6] Li J, Cooper JM, Lin Z, Li Y, Yang X, Zhao B. Soil microbial

- community structure and function are significantly affected by long-term organic and mineral fertilization regimes in the North China Plain. Appl Soil Ecol 2015; 96:75-87.
- http://dx.doi.org/10.1016/j.apsoil.2015.07.001

http://dx.doi.org/10.1186/s40538-021-00232-9

- [7] Ebrahimi M, Souri MK, Mousavi A, Sahebani N. Biochar and vermicompost improve growth and physiological traits of eggplant (*Solanum melongena* L.) under deficit irrigation. Chem Biol Technol Agric 2021; 8(1): 19. http://dx.doi.org/10.1186/s40538-021-00216-9
- [8] Serri F, Souri MK, Rezapanah M. Growth, biochemical quality and antioxidant capacity of coriander leaves under organic and inorganic fertilization programs. Chem Biol Technol Agric 2021; 8(1): 33.
- [9] Amiri Forotaghe Z, Souri MK, Ghanbari Jahromi M, Mohammadi Torkashvand A. Influence of humic acid application on onion growth characteristics under water deficit conditions. J Plant Nutr 2022; 45(7): 1030-40. http://dx.doi.org/10.1080/01904167.2021.1994604
- [10] Frossard E, Condron LM, Oberson A, Sinaj S, Fardeau JC. Processes governing phosphorus availability in temperate soils. J Environ Qual 2000; 29(1): 15-23. http://dx.doi.org/10.2134/jeq2000.00472425002900010003x
- [11] Bindraban PS, Dimkpa CO, Pandey R. Exploring phosphorus fertilizers and fertilization strategies for improved human and environmental health. Biol Fertil Soils 2020; 56(3): 299-317. http://dx.doi.org/10.1007/s00374-019-01430-2
- [12] T M, C CP, J HB. Phosphorus management issues for crop production: A review. Afr J Agric Res 2021; 17(7): 939-52. http://dx.doi.org/10.5897/AJAR2020.15205
- [13] Souri MK, Hatamian M. Aminochelates in plant nutrition: A review. J Plant Nutr 2019; 42(1): 67-78. http://dx.doi.org/10.1080/01904167.2018.1549671
- [14] Niu YF, Chai RS, Jin GL, Wang H, Tang CX, Zhang YS. Responses of root architecture development to low phosphorus availability: A review. Ann Bot (Lond) 2013; 112(2): 391-408. http://dx.doi.org/10.1093/aob/mcs285 PMID: 23267006
- [15] Alori ET, Glick BR, Babalola OO. Microbial phosphorus solubilization and its potential for use in sustainable agriculture. Front Microbiol 2017; 8: 971. http://dx.doi.org/10.3389/fmicb.2017.00971 PMID: 28626450
- [16] Liu D. Root developmental responses to phosphorus nutrition. J Integr Plant Biol 2021; 63(6): 1065-90. http://dx.doi.org/10.1111/jipb.13090 PMID: 33710755
- [17] Vance CP, Uhde-Stone C, Allan DL. Phosphorus acquisition and use: Critical adaptations by plants for securing a nonrenewable resource. New Phytol 2003; 157(3): 423-47. http://dx.doi.org/10.1046/j.1469-8137.2003.00695.x PMID: 33873400
- [18] Kirui CK, Njeru EM, Runo S. Diversity and phosphate solubilization efficiency of phosphate solubilizing bacteria isolated from semi-arid agroecosystems of eastern Kenya. Microbiol Insights 2022; 15 http://dx.doi.org/10.1177/11786361221088991 PMID: 35464120
- [19] Wang Y, Wang S, Yan X, et al. Preparation of liquid bacteria fertilizer with phosphate-solubilizing bacteria cultured by food wastewater and the promotion on the soil fertility and plants biomass. J Clean Prod 2022; 370: 133328. http://dx.doi.org/10.1016/j.jclepro.2022.133328
- [20] Xiao C, Chi R, Li X, Xia M, Xia Z. Biosolubilization of rock phosphate by three stress-tolerant fungal strains. Appl Biochem Biotechnol 2011; 165(2): 719-27. http://dx.doi.org/10.1007/s12010-011-9290-3 PMID: 21625871
- [21] Khuong NQ, Huu TN, Thuc LV, et al. Two strains of Luteovulum sphaeroides (purple nonsulfur bacteria) promote rice cultivation in saline soils by increasing available phosphorus. Rhizosphere 2021; 20: 100456. http://dx.doi.org/10.1016/j.rhisph.2021.100456
- [22] Huu TN, Giau TTN, Ngan PN, Van TTB, Khuong NQ. Potential of phosphorus solubilizing purple nonsulfur bacteria isolated from

- acid sulfate soil in improving soil property, nutrient uptake, and yield of pineapple (*Ananas comosus* L. Merrill) under acidic stress. Appl Environ Soil Sci 2022; 2022: 1-13. http://dx.doi.org/10.1155/2022/8693479
- [23] Khuong NQ, Kantachote D, Dung NTT, et al. Potential of potent purple nonsulfur bacteria isolated from rice-shrimp systems to ameliorate rice (Oryza sativa L.) growth and yield in saline acid sulfate soil. J Plant Nutr 2023; 46(3): 473-94. http://dx.doi.org/10.1080/01904167.2022.2087089
- [24] Khuong NQ, Kantachote D, Onthong J, Sukhoom A. The potential of acid-resistant purple nonsulfur bacteria isolated from acid sulfate soils for reducing toxicity of Al ³⁺ and Fe ²⁺ using biosorption for agricultural application. Biocatal Agric Biotechnol 2017; 12: 329-40. http://dx.doi.org/10.1016/j.bcab.2017.10.022
- [25] Khuong NQ, Kantachote D, Onthong J, Xuan LNT, Sukhoom A. Enhancement of rice growth and yield in actual acid sulfate soils by potent acid-resistant *Rhodopseudomonas palustris* strains for producing safe rice. Plant Soil 2018; 429(1-2): 483-501. http://dx.doi.org/10.1007/s11104-018-3705-7
- [26] Khuong NQ, Kantachote D, Nookongbut P, Onthong J, Xuan LN, Sukhoom A. Mechanisms of acid-resistant Rhodopseudomonas palustris strains to ameliorate acidic stress and promote plant growth. Biocataly Agricul Biotechnol 2020; 24: 101520. http://dx.doi.org/10.1016/j.bcab.2020.101520
- [27] Khuong NQ, Thuc LV, Giang CT, et al. Improvement of nutrient uptake, yield of black sesame (Sesamum indicum L.), and alluvial soil fertility in dyke by spent rice straw from mushroom cultivation as biofertilizer containing potent strains of Rhodopseudomonas palustris. ScientWorldJ 2023; 2023: 1-14. http://dx.doi.org/10.1155/2023/1954632 PMID: 37138904
- [28] Xuan LNT, Huyen NPT, Thu LTM, et al. Supplementation of P-solubilizing purple nonsulfur bacteria, Rhodopseudomonas palustris improved soil fertility, P nutrient, growth, and yield of Cucumis melo L. Open Agric 2024; 9(1): 20220247. http://dx.doi.org/10.1515/opaq-2022-0247
- [29] Sharafzadeh S, Esmaeili M, Mohammadi AH. Interaction effects of nitrogen, phosphorus and potassium on growth, essential oil and total phenolic content of sweet basil. Adv Environ Biol 2011; 1285-90.
- [30] Khalid KA, Cai W. The effects of mannitol and salinity stresses on growth and biochemical accumulations in lemon balm. Acta Ecol Sin 2011; 31(2): 112-20. http://dx.doi.org/10.1016/j.chnaes.2011.01.001
- [31] Sparks DL, Page AL, Helmke PA, et al. Methods of soil analysis Chemical Methods. The Soil Science Society of America, Inc., American Society of Agronomy, Inc 1996. http://dx.doi.org/10.2136/sssabookser5.3
- [32] Houba VJG, Van der Lee JJ, Novozamsky I, Walinga I. Soil and Plant Analysis Part 5: Soil Analysis Procedures Tthe Netherlands.

- Department of Soil Science Plant Nutrition, Wageningen Agricultural University 1988.
- [33] Ministry of Health. Vietnamese Pharmacopoeia. Ha Noi, Vietnam: Medical Publishing House 1997; pp. 1-134.
- [34] Khuong NQ, Dung NTT, Thu LTM, Quang LT, Xuan LNT, Phong NT. The efficacy of 5-aminolevulinic acid-producing *Luteovulum sphaeroides* strains on saline soil fertility, nutrient uptakes, and yield of rice. Agriculture 2023; 13(9): 1761. http://dx.doi.org/10.3390/agriculture13091761
- [35] Khuong NQ, Minh DPT, Thu LTM, Thuc LV. The potential of bacterial strains of Luteovulum sphaeroides W22 and W47 for producing δ-aminolevulinic acid to improve soil quality, growth and yield of saline-irrigated rice cultivated in salt-contaminated soil. Agronomy (Basel) 2023; 13(5): 1409. http://dx.doi.org/10.3390/agronomy13051409
- [36] Nunkaew T, Kantachote D, Nitoda T, Kanzaki H, Ritchie RJ. Characterization of exopolymeric substances from selected Rhodopseudomonas palustris strains and their ability to adsorb sodium ions. Carbohydr Polym 2015; 115: 334-41. http://dx.doi.org/10.1016/j.carbpol.2014.08.099 PMID: 25439902
- [37] Nookongbut P, Jingjit N, Kantachote D, Sukhoom A, Tantirungkij M. Selection of acid tolerant purple nonsulfur bacteria for application in agriculture. Chiang Mai Univ J NatSci 2020; 19(4): 774-90. http://dx.doi.org/10.12982/CMUJNS.2020.0049
- [38] Sharma SB, Sayyed RZ, Trivedi MH, Gobi TA. Phosphate solubilizing microbes: Sustainable approach for managing phosphorus deficiency in agricultural soils. Springerplus 2013; 2(1): 587. http://dx.doi.org/10.1186/2193-1801-2-587 PMID: 25674415
- [39] Khuong NQ, Trong ND, Quang LT, Xuan LNT, Phong NT. The potency of a liquid biofertilizer containing bacterial strains of *Rhodopseudomonas* spp. on recovery of soil properties damaged by Al ³⁺ and Fe ²⁺ toxins and enhancement of rice yield in acid sulfate soil. Int J Phytoremediation 2024; 26(4): 535-45. http://dx.doi.org/10.1080/15226514.2023.2253913 PMID: 37668058
- [40] Fazeli Kakhki SF, Eskandari Torbaghan M, Daneshian J, Anahid S. Two years of a field study on sesame growth and yield, nutrient uptake by PGP bacteria application and capsule type. J Plant Nutr 2020; 43(14): 2117-43. http://dx.doi.org/10.1080/01904167.2020.1766076
- [41] Yen KS, Sundar LS, Chao YY. Foliar application of Rhodopseudomonas palustris enhances the rice crop growth and yield under field conditions. Plants 2022; 11(19): 2452. http://dx.doi.org/10.3390/plants11192452 PMID: 36235318
- [42] Liu S, Zhang G, Li X, Zhang J. Microbial production and applications of 5-aminolevulinic acid. Appl Microbiol Biotechnol 2014; 98(17): 7349-57. http://dx.doi.org/10.1007/s00253-014-5925-y PMID: 25022665